

BRAND IDENTITY AND GUIDELINES

"The ultimate aim of our brand is to help audiences understand who the PRI is, what the PRI stands for, where the PRI is going and what makes us different. It helps to define our image and mould perceptions about us."

BRAND ELEMENTS

INTRODUCTION

The Brand Identity and Usage Guidelines have been devised to enable the PRI to achieve consistency throughout its printed and online communications. They are intended to assist the PRI in its development of a consistent, powerful and global brand.

This document introduces the basic elements of our brand, from logo to typefaces, from color palettes to imagery. The proper use of these elements creates an array of communications that are on-brand, expressive and consistent.

For consistency of brand, as well as ease of use, it is imperative that this document be referenced when using the PRI logo. The logo has been designed to maximise legibility while maintaining a balance of the key elements. The logo has been designed to strengthen and enhance the PRI brand.

Changing this logo in any way or recreating this logo from scratch is absolutely forbidden.

Any requests or questions about the PRI Corporate logo and its use must be submitted to Alex De la Peza, at alex.delapeza@unpri.org.

Final draft of the artwork or weblink should be submitted for approval prior to publication.

PLEASE NOTE: These guidelines are for the use of PRI Corporate logo. Signatories, partners and network supporters should refer to the: **PRI Third Party logo Usage Guidelines** section.



INTRODUCTION

There is one logo, which has been rendered in a number of ways, depending on its use. Care must be taken to ensure that the correct logo is used depending on the way in which the logo will be produced.

The Primary logo should be used in all situations where the logo will appear on white and be viewed in colour.

This is the logo of preference, for printed material use; "PRI CMYK V1.eps".

For all material printed internally or for digital distribution use "PRI-RGB-V1.jpg" or "PRI-RGB-V1.png" if a clear background is required.

A version of this logo using Pantone spot colours is available for colour matching. This logo may be used for material that is printed using special spot colours. It must never be used in any other case.

PRI LOGO - EXTERNAL USE

The use of the PRI Corporate Logo by organisations external to the PRI is regolamented and monitored.

For any use of the logo, the PRI requests a form to be filled and signed indicating details of the project/event. Please contact <u>Alex De la Peza</u> for more information.



SIZE AND POSITION

It is important to ensure that the Corporate logo is clearly reproduced and prominent. For this reason an exclusion zone or clear space area has been created in which no other graphics or text should appear. It helps to ensure clarity and improve the impact of the Corporate logo.

The clear space is defined by X which equals to the 6 squares box height.

This is the distance away from the edge of the PRI Corporate logo which defines the exclusion zone.

The logo must never be used smaller than 25.4mm (1 inch) in width in printed material, or 150px wide in digital material.

The logo should normally be placed in the top left or bottom right of a document. If it is in the bottom right, and there are other logos with it, it must be the first logo in the group as read from the left to the right (please see the notes on Linked Organisations).



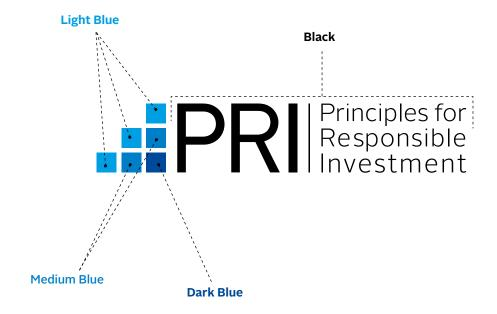
25.4 mm 1 inch

minimum size



PRI logo has four main colours. These are styled Black, PRI Light Blue, PRI Medium Blue and PRI Dark Blue. These colours should be used to highlight elements of material in preference to other colours.

- PRI Light Blue CMYK: 71, 12, 0, 0 RGB: 0, 175, 240 #00AFF0
- PRI Medium Blue CMYK: 80, 32, 4, 0 RGB: 0, 140, 200 #008CC8
- PRI Dark Blue CMYK: 97, 69, 1, 0 RGB: 0, 80, 160 #0050A0
- Black
 CMYK: 0, 0, 0, 100
 RGB: 0, 0, 0
 #00000



COLOUR VERSIONS

Limited colour logos should be used in all situations where the logo will appear on a coloured background, or will not be viewed in colour.

When using the PRI Corporate logo on colour backgrounds, the logo should always be fully visible, and the name must have sufficient contrast to be clearly readable.

For white backgrounds the main PRI Corporate logo (figure 1) should be used.

For white backgrounds in greyscale material please use GREY (figure 2) or BLACK version (figure 3).

Figure 2 may also be applied to backgrounds with sufficient contrast to ensure clear legibility of the PRI logo (usually not more of 20% of coverage).

For coloured backgrounds (above 20% of coverage) please use BLACK (figure 3) or WHITE version (figure 4).









LOGO MISUSE

These are examples of IMPROPER use:

- The logo must not be changed in colour from the supplied files (Figure 5).
- It must not be changed in proportion/ skewed or stretched (Figure 6).
- No text should be added to the logo (Figure 7).
- The logo should not be placed on images in such a way that the background interferes with its legibility (Figure 8).
- Only single colour logos should be placed on any coloured background, including images (Figure 9).











PRIFONTS

To complement the PRI identity a range of fonts has been chosen. Those are ALRIGHT SANS family and ARIAL family.

Font sizes should be chosen that are appropriate for the material being created. In general, body copy should be 9pt with a line spacing of 10.8pt(auto). Preferred colour is Black.

Light and Medium blue colours can be used for titles and subtitles (all caps).

For all printed material, or material that is being distributed with the font embedded Alright Sans should be used. This includes printed documents, PDFs and images.

For all digital material where the font is not embedded, Arial and Arial black must be used. This includes Word documents and Powerpoint presentations.

TITLE

SUBTITLE

SUB-SUBTITLE

Body

Alright Sans Regular

ABCDEFGHIJKLMNOPQRSTUVWXYZ 1234567890 abcdefghijklmnopqrstuvwxyz

Alright Sans Medium

ABCDEFGHIJKLMNOPQRSTUVWXYZ 1234567890 abcdefghijklmnopqrstuvwxyz

Alright Sans Bold

ABCDEFGHIJKLMNOPQRSTUVWXYZ 1234567890 abcdefghijklmnopqrstuvwxyz

Arial

ABCDEFGHIJKLMNOPQRSTUVWXYZ 1234567890 abcdefghijklmnopqrstuvwxyz

Arial Bold

ABCDEFGHIJKLMNOPQRSTUVWXYZ 1234567890 abcdefghijklmnopqrstuvwxyz

Arial Black

ABCDEFGHIJKLMNOPQRSTUVWXYZ 1234567890 abcdefghijklmnopqrstuvwxyz

LINKED ORGANISATIONS

PARTNERSHIPS

PRI is an investor initiative in partnership with UNEP Finance and the UN Global Compact, as such their logos must be included on the leading page of any document. These logos occupy a space no wider than 1/3 of the width of page. The logos must be separated by a clear line as shown on figure 12.

If it is not possible to include these logos on a layout you must include the line:

PRI is an investor initiative in partnership with UNEP Finance and the UN Global Compact

This strap line must not be tied to the logo, and should ideally be located at the bottom of the page. It must never encroach upon the clear area around the logo.





FIGURE 12



LOREM IPSUM

Lorem ipsum dolor sit amet, nec id aeque argumentum. Usu malis persius elec tram ut, elitr populo est id. Quas recteque quo cu, nibh labitur concludaturque at qui. Sed eu sale meis, ei graeco salutatus usu, id harum necessitatibus pri. Oratio nominavi ponderum mei ut, debet epicuri sit eu.

Ad soluta consetetur mea. Ea per elit facilisis appellantur, ubique propriae ut has. Ex mel tation quodsi, has cu wisi theophrastus. Elitr tractatos ius te. Modo persequeris qui at, lorem expetenda no mel. Ad quis mutat vel, ex explicari disputando eum. Qui ea enim dicat, ius homero nominati te.

AD SOLUTA CONSETETUR MEA


Liber adipisci pericula et vim, enim quaerendum dissentiunt eum ei. Usu reque vivendo te. At postea possim iracundia has. Assum omnium usu ex, ne legere dictas mei, rebum euripidis est ei. Sonet graeci scriptorem ei mei, ius eu semper dolorem suscipiantur, placerat assueverit vix id.

Tation fabulas ne nec, has cu prima illud putent, eu oporteat temporibus sit. Magna simul pertinacia cu eos, eam no adhus suscipit, erimod albucius ius ea. Nec option partiendo ne, id diceret meliore pertinax per, error impedit ea duo. Suavitate posidonium et cum, duis possit postulant qui eu. Vim ea quando torquatos, an cum animal lobortis persecuti, ev probo mollis sed. Ei enim reque consulatu has, no pri mulla laudem, dicam denique splendide mea ea.

Cu per erat aeque nominavi. Ad doming timeam delenit eos. Inani intellegam no eam, dicam eirmod virtute usu ne. Eum rebum brute accusam ea, ludus omnes eriouit cu vim. Clita mollis mei te. nonumes invidunt quaestio ne eam.

Registered office: 25 Camperdown Street, E2 8DZ London, UK Company no. 7207947 T: +44 (o) 20 37143141 W: www.unpri.org E: info@unpr





INTRODUCTION

These guidelines are for signatories, partners and network supporters to the Principles for Responsible Investment.

LOGO

The logo should be used in all situations where the logo will appear on white and be viewed in colour. There are CMYK and RGB versions of this logo available, please use them appropriately i.e. CMYK for litho-printed documents, RGB for internally printed material and the web.

PLEASE NOTE: For clarity only the "signatory of" logo will be referenced in this document. If you are a partner or a network supporter you will be supplied with a logo with the appropriate strap line.

Use of this logo is allowed on a number of marketing materials (website, reports, social media, email signatures) and its purpose is exclusively to showcase a company's status as signatory. It cannot be used to promote a specific fund or projects (financial or otherwise).

For partnerships please refer to the <u>main</u> <u>corporate logo</u> section.

Signatory of:



Partner of:



Network Supporter of:



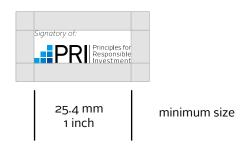
SIZE AND SPACING

It is important to ensure that the Third Party logo is clearly reproduced and prominent. For this reason an exclusion zone or clear space area has been created in which no other graphics or text should appear. It helps to ensure clarity and improve the impact of the Corporate logo.

The clear space is defined by X which equals to the 6 squares box height.

This is the distance away from the edge of the PRI Third Party logo which defines the exclusion zone.

The logo must never be used smaller than 25.4mm (1 inch) in width in printed material, or 150px wide in digital material.






LOGO POSITION AND SIZE EXAMPLES

The logo should normally be placed in the bottom right of a document. If there are other logos with it, it must be the first logo in the group as read from the left to the right.

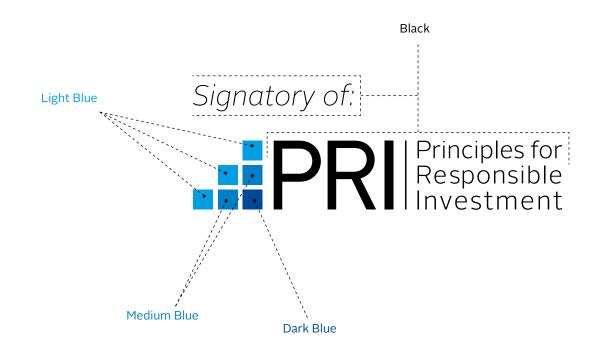






Third Party logo has four main colours, same as the PRI Corporate logo. These are styled Black, PRI Light Blue, PRI Medium Blue and PRI Dark Blue. These colours should be used to highlight elements of material in preference to other colours.

- PRI Light Blue Pantone Pro Cyan CMYK: 100, 0, 0, 0 RGB: 0, 175, 240 #00AFF0
- PRI Medium Blue Pantone 3005 EC CMYK: 100, 32, 0, 0 RGB: 0, 140, 200 #008CC8
- PRI Dark Blue Pantone 286 EC CMYK: 100, 75, 0, 0 RGB: 0, 80, 160 #0050A0
- Black:
 Pantone Process Black EC
 CMYK: 0, 0, 0, 0
 RGB: 0, 0, 0
 #000000



COLOUR VERSIONS

Limited colour logos should be used in all situations where the logo will appear on a coloured background, or will not be viewed in colour.

When using the Third Party logo on colour backgrounds, the logo should always be fully visible, and the name must have sufficient contrast to be clearly readable.

For white backgrounds the primary Third Party logo (figure 1) should be used.

For white backgrounds in greyscale material please use GREY (figure 2) or BLACK version (figure 3).

Figure 2 may also be applied to backgrounds with sufficient contrast to ensure clear legibility of the PRI logo (usually not more of 20% of coverage).

For coloured backgrounds (above 20% of coverage) please use BLACK (figure 3) or WHITE version (figure 4).

Signatory of:



Signatory of:



Signatory of:





LOGO MISUSE

These are examples of IMPROPER use:

- The logo must not be changed in colour from the supplied files (Figure 5).
- It must not be changed in proportion/ skewed or stretched (Figure 6).
- No text should be added to the logo (Figure 7).
- The logo should not be placed on images in such a way that the background interferes with its legibility (Figure 8).
- Only single colour logos should be placed on any coloured background, including images (Figure 9).

Signatory of:



Signatory of:





Signatory of:







BRAND IDENTITY AND GUIDELINES

Any requests or questions about the PRI Corporate logo and its use must be submitted to Alex De la Peza at alex.delapeza@unpri.org.